



Disclaimer

NOT FOR RELEASE, PRESENTATION, PUBLICATION OR DISTRIBUTION IN WHOLE OR IN PART IN, INTO OR FROM THE UNITED STATES, CANADA, JAPAN, AUSTRALIA, SOUTH AFRICA OR ANY JURISDICTION WHERE TO DO SO WOULD CONSTITUTE A VIOLATION OF THE RELEVANT LAWS OF SUCH JURISDICTION

IMPORTANT: YOU MUST READ THE FOLLOWING BEFORE CONTINUING

The information set out in this Presentation is not intended to form the basis of any contract. By attending (whether in person, by telephone or webcast) this Presentation or by reading the Presentation slides, you agree to the conditions set out below. This Presentation (including any oral briefing and any question-and-answer session in connection with it) is for information only. The Presentation is not intended to, and does not constitute, represent or form part of any offer, invitation, inducement or solicitation of any offer to purchase, otherwise acquire, subscribe for, sell or otherwise dispose of, any securities or the solicitation of any vote or approval in any jurisdiction. It must not be acted on or relied on in connection with any contract or commitment whatsoever. It does not constitute a recommendation regarding any securities. Past performance, including the price at which Fnac's securities have been previously bought or sold and the past yield on Fnac's securities, cannot be relied on as a guide to future performance. Nothing herein should be construed as financial, legal, tax, accounting, actuarial or other specialist advice.

No shares are being offered to the public by means of this Presentation. You should conduct your own independent analysis of Fnac, Darty and the proposed acquisition of the entire issued and to be issued share capital of Darty (the "Proposed Acquisition"), including consulting your own independent advisers in order to make an independent determination of the suitability, merits and consequences of the Proposed Acquisition. The release, Presentation, publication or distribution of this Presentation in jurisdictions other than the United Kingdom and France may be restricted by law and therefore any persons who are subject to the laws of any jurisdiction other than the United Kingdom or France should inform themselves about and observe any applicable requirements. It is your responsibility to satisfy yourself as to the full observance of any relevant laws and regulatory requirements. Any failure to comply with applicable requirements may constitute a violation of the laws and/or regulations of any such jurisdiction.

In the European Economic Area ("EEA"), this Presentation is only intended for and directed at persons in member states who are "qualified investors" within the meaning of Article 2(1)(e) of the Prospectus Directive (Directive 2003/71/EC) and amendments thereto, including Directive 2010/73/EU (to the extent implemented in the relevant member state of the EEA) and any implementing measure in each relevant member state of the EEA ("Qualified Investors").

In addition, in the United Kingdom, this Presentation is being made available only to persons who fall within the exemptions contained in Article 19 and Article 49 of the Financial Services and Markets Act 2000 (Financial Promotion) Order 2005 (the "Order") and Qualified Investors. This Presentation is not intended to be available to, and must not be relied upon, by any other person.

This Presentation is an advertisement for the purposes of the United Kingdom Prospectus Rules, and should not be construed as a prospectus. This Presentation does not constitute or form part of, and should not be construed as an offer or the solicitation of an offer to subscribe for or purchase securities of Fnac, and nothing contained in this Presentation shall form the basis of or be relied on in connection with any contract or commitment whatsoever; in particular, it must not be used in making any investment decision. You should not subscribe for or purchase any securities referred to in this Presentation except on the basis of the information in the prospectus, together with any supplementary prospectus, if relevant, (the "Prospectus") published by Fnac in connection with the issue and admission to trading on the regulated market Euronext Paris of a maximum number of 8,472,85 new Fnac shares to be issued as consideration for the exchange of shares in Darty, a company incorporated under English law, pursuant to a takeover offer made by Fnac under Part 28 of the Companies Act 2006 to acquire the entire issued and to be issued share capital of Darty. The Prospectus is available for inspection on Fnac's website at www.groupe-fnac.com, subject to certain restrictions applying to Darty shareholders resident or located in restricted jurisdictions.

The full terms and conditions of Fnac's takeover offer are set out in the offer document and accompanying forms of acceptance which were posted to Darty Shareholders on 18 May 2016 (the "Offer Document") and made available on Fnac's website at www.groupe-fnac.com, which should be read together with the Prospectus.



Disclaimer (continued)

This document must not be acted on or relied on (i) in the United Kingdom or France, by persons who do not fall within the Order and (ii) in any member states of the European Economic Area other than the United Kingdom or France, by persons who are not Qualified Investors.

None of Fnac, its subsidiaries, affiliates, associates, or their respective directors, officers, partners, employees, representatives and advisers (the "Relevant Parties") makes any representation or warranty, express or implied, as to the accuracy or completeness of the information contained in this Presentation, or otherwise made available, nor as to the reasonableness of any assumption contained in such information, and any liability therefor (including in respect of direct, indirect, consequential loss or damage) is expressly disclaimed. No information contained herein or otherwise made available is, or shall be relied upon as, a promise, warranty or representation, whether as to the past or the future and no reliance, in whole or in part, should be placed on the fairness, accuracy, completeness or correctness of such information. The information contained in this Presentation relating to Darty is derived from publicly available information only. None of the Relevant Parties has independently verified the material in this Presentation.

Unless expressly stated otherwise, no statement in this Presentation (including any statement of estimated synergies) is intended as a profit forecast or estimate for any period and no statement in this Presentation should be interpreted to mean that cash flow from operations, free cash flow, earnings or earnings per share for Fnac, Darty or the combined group, as appropriate, for the current or future financial years would necessarily match or exceed the historical published cash flow from operations, free cash flow, earnings or earnings per share of Fnac or Darty, as appropriate.

Statements of estimated cost savings and synergies relate to future actions and circumstances which, by their nature, involve risks, uncertainties and contingencies. As a result, the cost savings and synergies referred to may not be achieved, may be achieved later or sooner than estimated, or those achieved could be materially different from those estimated. For the purposes of Rule 28 of the City Code on Takeovers and Mergers (the "Takeover Code"), quantified financial benefits statements contained in this Presentation are the responsibility of Fnac and the Fnac directors. Your attention is drawn to the important notices set out on the final slide of this Presentation. Neither these statements nor any other statement in this Presentation should be construed as a profit forecast or interpreted to mean that the combined group's earnings in the first full year following implementation of the Proposed Acquisition, or in any subsequent period, would necessarily match or be greater than or be less than those of Fnac or Darty for the relevant preceding financial period or any other period. The bases of belief, principal assumptions and sources of information in respect of any quantified financial benefit statement and the reports thereon are set out in the Offer Document.

The companies in which Fnac directly and indirectly owns investments are separate entities. In this Presentation "Fnac", "Fnac group" and "Groupe Fnac S.A." are sometimes used for convenience where references are made to Groupe Fnac S.A. and its subsidiaries in general. Likewise, the words "we", "us" and "our" are also used to refer to subsidiaries in general or to those who work for them. These expressions are also used where no useful purpose is served by identifying the particular companies. "Subsidiaries", "Fnac subsidiaries" and "Fnac companies" as used in this Presentation refer to companies in which Fnac either directly or indirectly has control.



Disclaimer (continued)

The Proposed Acquisition relates to the shares of a UK company and a French company and is subject to UK and French procedural and disclosure requirements that are different from those of the US. Any financial statements or other financial information included in this Presentation may have been prepared in accordance with non-US accounting standards that may not be comparable to the financial statements of US companies or companies whose financial statements are prepared in accordance with generally accepted accounting principles in the US. It may be difficult for US holders of shares to enforce their rights and any claims they may have arising under the US federal securities laws in connection with the Proposed Acquisition, since Fnac and Darty are located in countries other than the US, and some or all of their officers and directors may be residents of countries other than the United States. US holders of shares in Fnac or Darty may not be able to sue Fnac, Darty or their respective officers or directors in a non-US court for violations of US securities laws. Further, it may be difficult to compel Fnac, Darty and their respective affiliates to subject themselves to the jurisdiction or judgment of a US court.

The Proposed Acquisition is implemented by way of a takeover offer under English law (the "Offer"). The Offer is made in the US pursuant to Section 14(e) and Regulation 14E under the US Exchange Act as a "Tier II" tender offer, and otherwise in accordance with the requirements of the City Code. Accordingly, the Offer is subject to disclosure and other procedural requirements, including with respect to withdrawal rights, offer timetable, settlement procedures and timing of payments that are different from those applicable under US domestic tender offer procedures and law.

Investors should be aware that Fnac may purchase or arrange to purchase Darty Shares otherwise than under any takeover offer related to the Proposed Acquisition, such as in open market or privately negotiated purchases.

This Presentation does not constitute an offer of securities for sale in the US or an offer to acquire or exchange securities in the US. Securities may not be offered or sold in the US absent registration or an exemption from registration. Consequently, Fnac shares are not being offered, sold or delivered, directly or indirectly, in or into the United States if to do so would constitute a violation of the US Securities Act. Neither the United States Securities and Exchange Commission nor any U.S. state securities commission has approved or disapproved the Proposed Acquisition, or passed any comment upon the adequacy or completeness of any offer document.

Nothing in this Presentation shall be deemed an acknowledgement that any SEC filing is required or that an offer requiring registration under the US Securities Act may ever occur in connection with the Proposed Acquisition.



Disclaimer (continued)

By attending the presentation to which this document relates and/or by accepting this document you will be taken to have represented, warranted and undertaken that: (i) you are a person who is not resident of, or located in, the United States, Canada, Japan, Australia or South Africa and you are permitted by law to receive it; (ii) you have read and agree to comply with the contents of this notice; and (iii) you will not at any time during the offer period have any discussion, correspondence or contact concerning the information in this document with any of the employees of Fnac or its affiliates nor with any of their suppliers or customers or any governmental or regulatory body without the prior written consent of Fnac.

N M Rothschild & Sons Limited and Ondra LLP are acting only for Fnac and will not be responsible to anyone other than Fnac for providing the protections afforded to the respective clients of N M Rothschild & Sons Limited and Ondra LLP or providing advice in relation to any potential offering of securities of the Company.

This Presentation is strictly confidential and contains information which is the property of Fnac and may be commercially sensitive. The Presentation is being provided solely for the purpose of discussions between Fnac and the recipients of this Presentation in respect of the Proposed Acquisition and cannot be used for any other purpose. By accepting the Presentation, each recipient agrees that the Presentation should be held in strict confidence by the recipients and is not to be disclosed or made available in whole or in part to any third party for any purpose other than to their respective directors, officers, partners, employees or advisers (solely for the purpose of considering the Proposed Acquisition) or as permitted in writing by Fnac. The Presentation may include unpublished price sensitive information that may constitute "insider information" for the purposes of any applicable legislation and each recipient should comply with such legislation and restrictions and take appropriate advice as to the use to which such information may lawfully be put neither Fnac nor any of its shareholders, subsidiaries, associates, directors, officers, partners, employees or advisers accepts any responsibility for any violation by any person of such legal restrictions under any applicable jurisdictions. Each recipient shall ensure that any person to whom it discloses any part of the Presentation is made aware of, and complies with, this paragraph.

This Presentation contains forward-looking statements concerning the financial condition, results of operations and businesses of Fnac and of the Proposed Acquisition. All statements of historical fact are, or may be deemed to be, forward-looking statements. Forward-looking statements are statements of future expectations and assumptions and involve known and unknown risks and uncertainties that could cause actual results, performance or events to differ materially from those expressed or implied in these statements. Forward-looking statements include, among other things, statements concerning the potential exposure of Fnac to market risks and statements expressing management's expectations, beliefs, estimates, forecasts, projections and assumptions including as to future potential cost savings, synergies, earnings, cash flow, return on average capital employed, production and prospects. These forward-looking statements are identified by their use of terms and phrases such as "anticipate", "believe", "could", "estimate", "expect", "intend", "may", "plan", "objectives", "outlook", "probably", "project", "will", "seek", "target", "risks", "goals", "should" and similar terms and phrases. There are a number of factors that could affect the future operations of Fnac and could cause those results to differ materially from those expressed in the forward-looking statements included in this Presentation, including (without limitation): (a) changes in demand for Fnac's products; (b) currency fluctuations; (c) loss of market share and industry competition; (d) risks associated with the identification of suitable potential acquisition properties and targets, and successful negotiation and completion of such transactions; and (e) changes in trading conditions. All forward-looking statements contained in this Presentation on forward-looking statement speaks only as at the specified date of the relevant document within which the statement is contained. Fnac does not undertake any obligation to publicly update or revise any fo

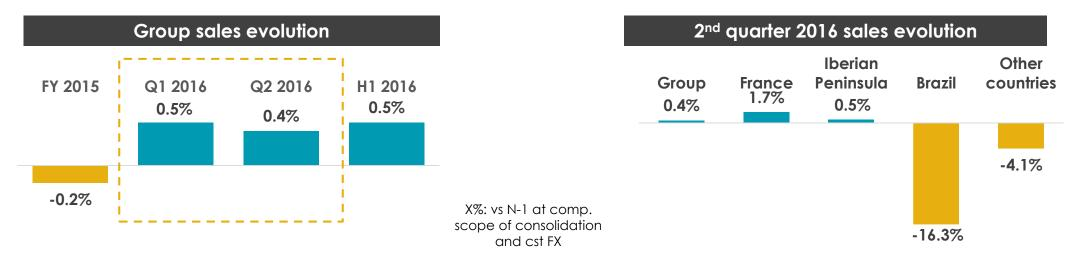


Key highlights

- Group sales up 0.5% in the 1^{rst} half (at constant FX)
- Continued positive momentum in sales in France: +1.6% in the 1^{rst} half
- Stable gross margin
- Increase in current operating income (+€6m)
- Improved free cash flow (+€4m)
- Acquisition of Darty to be completed in August



Continued positive sales momentum in France in 2nd quarter



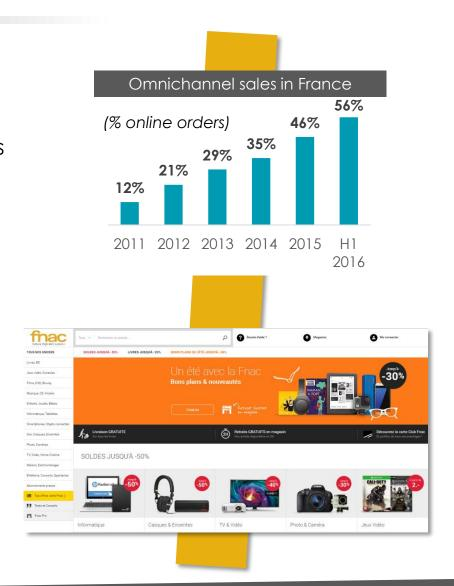
- Group sales up 0.4%⁽¹⁾ in 2nd quarter
- Continued positive sales momentum in France despite an unfavorable commercial environment (social unrest, petrol shortage, floods in Paris region)
- Improved sales performance in the Iberian Peninsula in both countries
- Sharp deterioration of market conditions in Brazil in a context of political instability
- Sales up in Switzerland. Negative impact of social and security climate on instore activity in Belgium

(1) At comparable scope of consolidation and constant FX



Expanding our omnichannel model

- Strong sales momentum online in the 1^{rst} half
 - Driven by Fnac.com and Fnac.be
 - Increased contribution of omnichannel sales in all countries
 - Continued development of marketplaces at a rapid pace in France and Iberia
 - M-commerce still gaining momentum
- Upcoming initiatives to enhance omnichannel growth
 - Improved delivery services
 - Launch of Fnac.ch end of July
 - Upgrade of web plaforms in Iberia scheduled in October



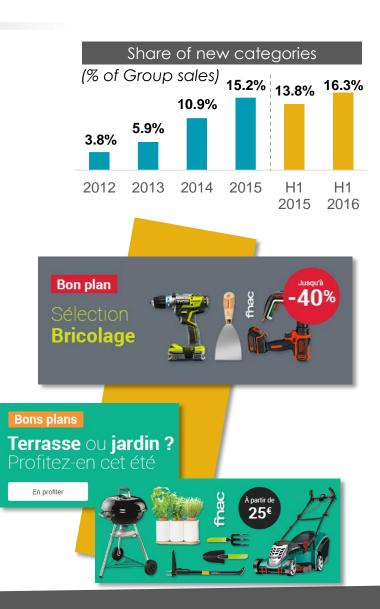
(1) Order online from a store

(2) Pick up web order in store in one hour



Continued ramp-up of new product categories

- Steady increase of the contribution of new products
 - Reaching 16.3% of sales in H1 (+2.5pts)
 - Driven by good commercial execution and market share gains
- Continuation of the offer diversification strategy
 - Focused on internet
 - Sport and DIY & Gardening categories launched on Fnac.com





Accelerating expansion

- 7 openings in the 1st half:
 - 3 proximity stores in France (within the Intermarché network)
 - 1 travel store in France
 - 1^{rst} proximity store in Belgium (Alost)
 - 1^{rst} Fnac Connect store in Spain (Bilbao)
 - 2nd store in Ivory Coast
- Partnership signed with Vindemia in the Indian Ocean
 - 6 proximity store openings targeted in La Reunion
 - 1st store opened in July
- Expansion pace to be sustained in the 2nd half with an objective of over 20 openings for the full-year

New format stores network 10 2011 2012 2013 2014 2015 2016 ■ Travel ■ Proximity ■ Connect



Increase in current operating income

€m	H1 2015	H1 2016	% CHANGE
REVENUES	1 628	1 620	-0.5%
Gross Margin	484	482	-0.4%
% Revenues	29.7%	29.7%	
Personnel costs	-276	-264	4.2%
% Revenues	-16.9%	-16.3%	
Other expenses	-237	-241	-1.6%
% Revenues	-14.6%	-14.9%	
Current operating income	-29	-23	19.3%
% Revenues	-1.8%	-1.4%	

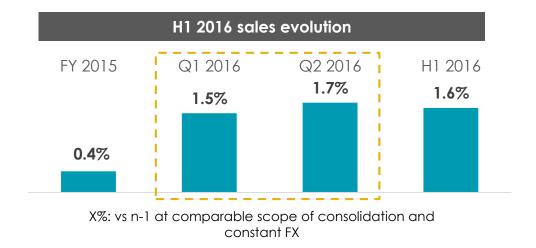
- Half-year sales up 0.5% at constant forex
- Stable gross margin rate
 - Continuation of an offensive commercial strategy in promotional markets
 - Good management of commercial operations
 - Increased contribution of services
- Costs down 1.5%
 - Good execution of cost savings initiatives
- Increase of €6m in current operating income

⁽¹⁾ Depreciation, amortization & provisions



Focus France

€m	H1 2015	H1 2016	% Change
Revenues	1 148	1167	1.6%
Life-for-like			1.5%
Current operating income	-31.2	-18.7	40.1%
Operating margin	-2.7%	-1.6%	

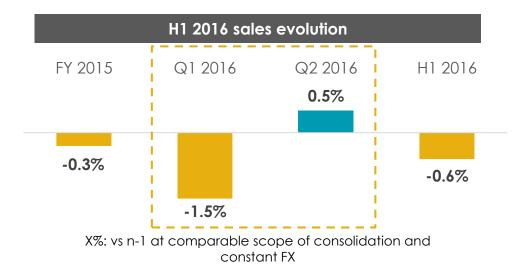


- Continued positive sales momentum in France with sales up 1.6% (vs 0.4% in FY 15)
 in a soft consumer environment
- Double-digit internet growth
- Increased contribution of new format stores (to c. 5% of sales under banner)
- Gross margin well under control
- Good momentum in cost saving initiatives



Focus Iberian Peninsula

€m	H1 2015	H1 2016	% Change
Revenues	284	282	-0.6%
Life-for-like			-1.4%
Current operating income	4.2	1.2	-71.4%
Operating margin	1.5%	0.4%	

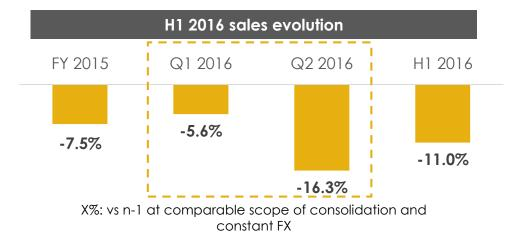


- Sales almost stable in the 1^{rst} half
- Spain benefiting from improved macro and expansion. Markets still negative in Portugal
- Well managed gross margin in promotional markets
- Good execution of cost savings initiatives
- Decrease in current income mostly due to a one-off cost related to a store closure in Madrid



Focus Brazil

€m	H1 2015	H1 2016	% Change
Revenues	68	48	-28.8%
Change at constant rate			-11.0%
Current operating income	-1.8	-4.9	n/a
Operating margin	-2.6%	-10.1%	



- Tougher market conditions in the 2nd quarter in a context of political instability
- Sales pressure on gross margin partly mitigated by a tight monitoring of costs
- Decline in current operating income

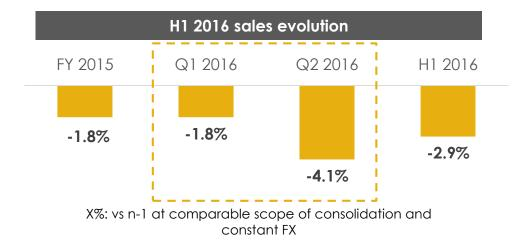
2016 HALF-YEAR RESULTS

14



Focus Belgium and Switzerland

€m	H1 2015	H1 2016	% Change
Revenues	129	123	-4.2%
Change at constant rate			-2.9%
Current operating income	-0.2	-1.0	n/a
Operating margin	-0.2%	-0.8%	



- Sales up in Switzerland driven by expansion and continuing market share gains
- Activity in Belgium suffered from social and security context
 - Sharp decline of traffic in Brussels stores
 - Strong growth of internet and omnichannel sales
- Current operating income kept almost stable thanks to well managed gross margins and costs



Decrease in net income due to one-off costs incurred for Darty's acquisition

€m	H1 2015	H1 2016	% Change
Current operating income	-29	-23	19.3%
Non-current operating income and expenses	-2	-23	n/a
Operating income	-31	-47	-52.1%
Financial charges	-5	-24	n/a
Tax	-7	-4	40.5%
Consolidated net income	-43	-75	-76.5%
Net current income ⁽¹⁾	-41	-35	15,9%

⁽¹⁾ Consolidated net income, Group share excluding non-recurring items and excluding financial expenses related to the acquisition of Darty

- Higher non-current operating items
 - Including costs related to Darty's acquisition (€9m) and restructuring costs
- Increase in financial charges due to one-off expenses related to the acquisition of Darty
 - Fees related to the implementation of the credit facilities and cost of FX hedge
- Net current income excl. Darty related costs growing €6m



Improved free cash flow generation

€m	H1 2015	H1 2016	Var.
EBITDA	1	8	
Others	0	2	
Operating cash flow before tax (excl. non-current items)	1	11	9
Change in working capital	-244	-226	
CAPEX	-15	-23	
Free cash flow before tax (excl. non-current items)	-258	-239	19
Other financial income and expenses	-1	-2	
Tax	-7	-8	
Free cash flow after tax, other financial income and expenses (excl. non-current items)	-267	-248	18
Non-current operating income and expenses (cash effect)	-10	-24	
Free cash flow	-277	-273	4

- Current operating cash flow up €9m
- Good management of working capital
 - Strong actions on receivables and payables
- Good control of Capex
 - In line with FY target (c.€60m)
- Higher non-current cash items
 - Including costs related to Darty's acquisition

2016 HALF-YEAR RESULTS

17



Strong balance sheet

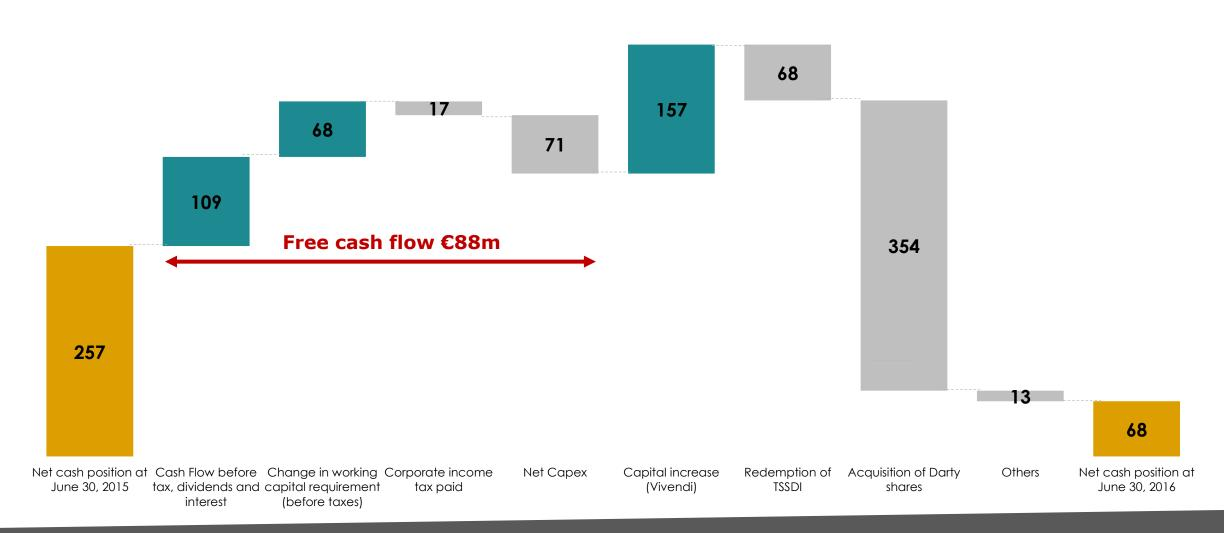
€m	30/06/2015	31/12/2015	30/06/2016
Shareholders' funds	549	564	632
o/w equity	489	564	632
o/w TSSDI	60	-	-
Net cash	257	544	68

- High level of shareholders 'equity'
 - After completion of the capital increase reserved to Vivendi (€157m net)
 - And redemption of the TSSDI (1) on Dec 30th 2015 (for an amount of €68m)
- Net cash position at end of June reflecting
 - the acquisition of 29.7% of Darty'shares in April
 - Partly offset by the proceeds of the Vivendi capital increase
- Financial covenants met on the €250m revolving credit facility

(1) perpetual deeply subordinated notes subscribed by Kering on June 19, 2013



Robust free cash flow generation over the last 12 months



fnac 2016 HALF-YEAR RESULTS



Conclusion



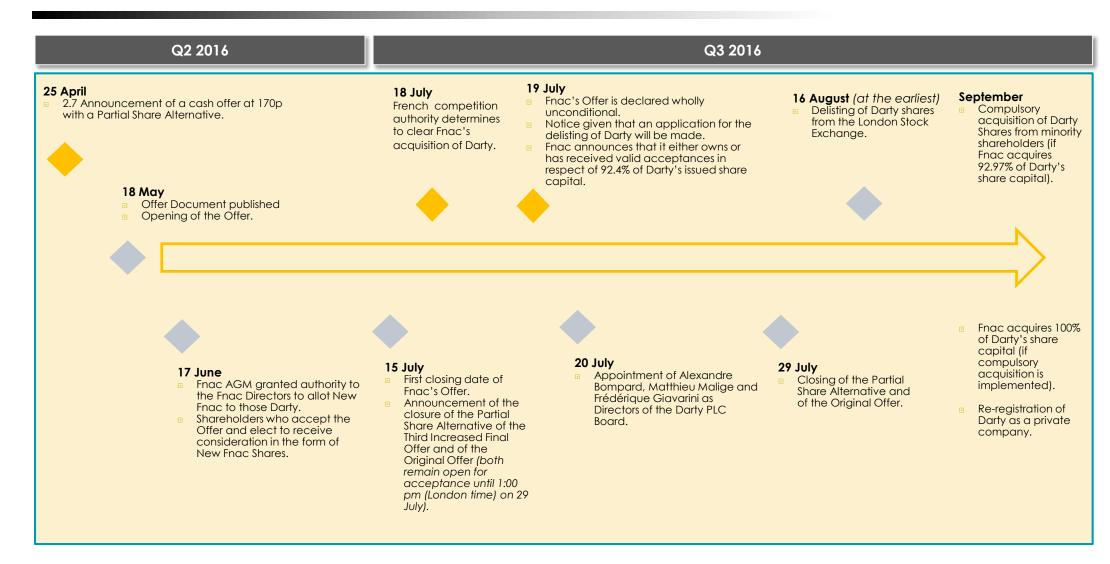


Conclusion and outlook

- The interim results confirm the positive sales momentum reported by the Group over the past few months and the robustness of its commercial and financial model
- In 2016, Fnac intends to strengthen its leadership in a consumer environment still uncertain
- Fnac will focus particularly on
 - accelerating the expansion of its retail network in France and internationally mainly in franchise
 - continuing its strategy to enrich its range of products, especially online
 - increasing its initiatives in the book and ticketing markets
- The Group will pursue its initiatives to improve operational efficiency and confirms its cost savings objective of €30m to €40m for 2016
- It will also continue its efforts to maximize cash generation
- In the longer term, the Group confirms its objective to achieve a current operating profitability above 3% under stabilized market and economic conditions



Offer for Darty - Indicative transaction timetable



2016 HALF-YEAR RESULTS

22

fnac 2016 HALF-YEAR RESULTS



Appendices





Q1 and Q2 revenue

		Ch	ange vs Q1 20	015		С	hange vs Q2 20	015
€m	Q1 2016	Reported	at constant FX and comparable scope of consolidatio n	Like for like at constant FX	Q2 2016	Reported	at constant FX and comparable scope of consolidation	Like for like at constant FX
France	601	1.5%	1.5%	1.4%	566	1.7%	1.7%	1.6%
Iberian Peninsula	149	-1.5%	-1.5%	-2.2%	134	0.5%	0.5%	-0.5%
Brazil	24	-29.3%	-5.6%	-5.6%	24	-28.1%	-16.3%	-16.3%
Other countries	65	-2.6%	-1.8%	-4.5%	58	-5.9%	-4.1%	-6.6%
Group	839	-0.6%	0.5%	0.1%	781	-0.4%	0.4%	0.0%



H1 revenue

		Change vs H1 2015				
€m	H1 2016	Reported	at constant FX and comparable scope of consolidation	FX		
France	1167	1.6%	1.6%	1.5%		
Iberian Peninsula	282	-0.6%	-0.6%	-1.4%		
Brazil	48	-28.8%	-11.0%	-11.0%		
Other countries	123	-4.2%	-2.9%	-5.5%		
Group	1620	-0.5%	0.5%	0.0%		



Non current operating income and expenses

€m	H1 2015	H1 2016
Non current operating expenses	-1.7	-23.3
Costs relating to the acquisition of Darty plc	-	-9.1
Restructuring costs	-1.7	-5.3
Tascom 2015	-	-5.3
Disposals of subsidiaries	-	-2.7
Others expenses	-	-0.9
Non current operating income		-
Total	-1.7	-23.3



€m	H1 2015	H1 2016	% Change
Current operating income	-29	-23	19%
Net depreciation and amortization charges	-30	-32	-5%
EBITDA	1	8	n/a
Rents	-67	-63	5%
EBITDAR	68	72	5%



Financial charges

€m	H1 2015	H1 2016	% Change
Cost of net indebtedness	-0,3	-1,8	n/a
Net financial expenses related to the acquisition of Darty	0,0	-17,6	n/a
Other financial charges (net) ⁽¹⁾	-4,2	-4,7	-12%
Financial charges (net)	-4,5	-24,1	n/a

⁽¹⁾ Includes expense on the cost of free consumer credit, the impact of discounting assets and liabilities and fees related to the revolving credit facility



Met current income

€m	June 30, 2015	June 30, 2016	% change
Consolidated net income	-42.8	-75.5	-76.4%
Other non-current operating income and expenses	-1.7	-23.3	n/a
Taxes on other non-current operating income and expenses	0.3	0.2	33.3%
Net financial expenses related to the acquisition of Darty	-	-17.6	n/a
Consolidated net income. Group share excluding non- current items and excluding financial expenses related to the acquisition of Darty	-41.4	-34.8	15.9%



Balance sheet

ASSETS in €m	H1 2015	H1 2016	EQUITY AND LIABILITIES in €m	H1 2015	
Goodwill	332.4	332.5	Share capital	16.7	
Intangible assets	65.4	70.2	Reserves related to equity	495.7	
Tangible assets	150.7	148.7	Conversion reserves	-4.0	
Participations dans les sociétés mises en équivalence	-	2.0	Other reserves Equity attributable to non-controlling interests	33.6 6.9	
Non-current financial assets	7.2	326.7	Equity	548.9	
Deferred tax assets	32.9	41.9	Long-term liabilities	0.2	
Other non-current assets	0.1	0.1	Provisions for retirement and similar benefits	76.3	
Non-current assets	588.7	922.1	Deferred tax liabilities	-	
Inventories	436.6	448.1	Non-current liabilities	76.5	
Accounts receivable	76.4	77.3	Short-term liabilities	0.2	
Current tax receivables	4.4	77.3 7.2	Other current financial liabilities	-	
			Accounts payable	493.7	
Other current financial assets	4.1	25.5	Provisions	25.2	
Other current assets	121.0	96.6	Tax liabilities	9.5	
Cash & cash equivalents	257.2	118.7	Other current liabilities	334.4	
Current assets	899.7	773.4	Current liabilities	863.0	
Assets held for sale	-	-	Liabilities associated with assets classified as held for sale	-	
Total assets	1,488.4	1,695.5	Total liabilities and equity	1,488.4	

30

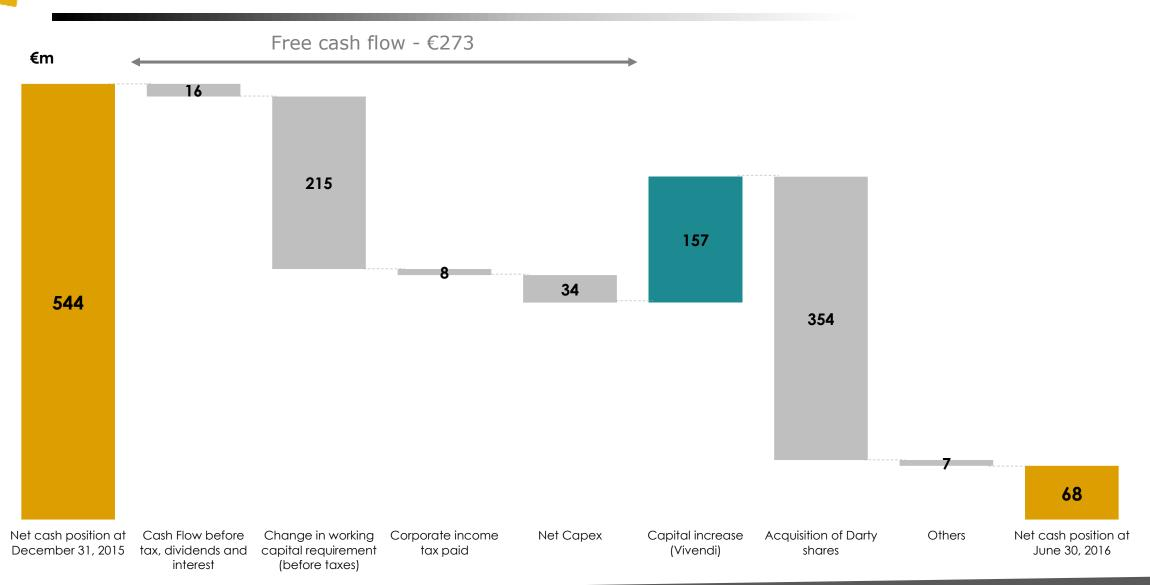


Cash flow statement

€m	H1 2015	H1 2016
Net income from continuing operations	-42.6	-75.2
Net additions to depreciation. amortization and provisions	24.9	42.7
Financial interest income and expense	2.4	10.8
Net tax charge payable	5.4	6.0
Cash flow from operations before tax. dividends and interest	-9.9	-15.7
Change in working capital requirement	-238.6	-215.3
Income tax paid	-7.4	-7.6
Net cash flows from operating activities	-255.9	-238.6
Net capex	-20.6	-34.2
Disposal of subsidiaries net of cash transferred	-2.5	-
Acquisition / disposal of other financial assets	-0.4	-354.9
Interests and dividends received	0.6	0.3
Net cash flows from investing activities	-22.9	-388.8
Increase / decrease in equity and other transactions with shareholders	1.9	157.1
Treasury share transactions	-1.0	-0.2
Increase / decrease in other financial debt	-0.1	50.1
Other interest and equivalent paid	-2.1	-5.7
Net cash flows from financing activities	-1.3	201.3
Cash flow from discontinued operations	-	-
Impact of fluctuations in exchange rates	1.7	0.2
Net change in cash	-278.4	-425.9



Net cash position

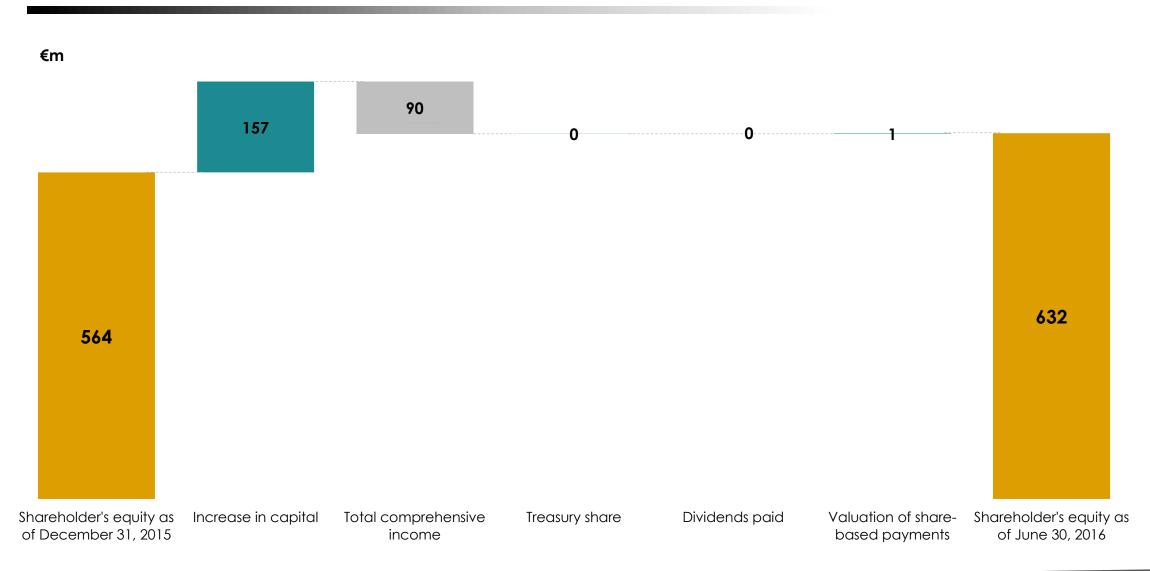


2016 HALF-YEAR RESULTS

32



Shareholders' funds





Store network

	December 31, 2015		June 30, 2016			
	Owned	Franchised	Total	Owned	Franchised	Total
France	86	38(1)	124	86	43 ⁽²⁾	129
Iberian Peninsula	48	1	49	48	1	49
Brazil	12	0	12	12	0	12
Other countries	14	0	14	15	0	15
Group	160	39	199	161	44	205

⁽¹⁾ Included 1 store in Morocco and 1 store in Qatar

⁽²⁾ Included 1 store in Morocco, 1 store in Qatar and 2 stores In Ivory Coast



Exchange rates

	H1 2015	H1 2016
BRL (Brazil)	3.31	4.13
CHF (Switzerland)	1.06	1.10

NB: average rates